

# Model MKF 115 | Dynamic climate chambers for rapid temperature changes with humidity control

A BINDER MKF series environmental simulation chamber is ideally suited for any cold and heat testing based on current temperature and climate testing methods according to DIN and IEC standards. The comprehensive standard equipment for this environmental simulation chamber ensures ease of operation.

#### **BENEFITS**

- Homogeneous climate conditions thanks to APT line™ technology
- · Automatic water and wastewater management
- Pressure humidification with fast response times
- · Comprehensive programming and data acquisition
- · Large heated viewing window



Model 115

## MAIN FEATURES

- Temperature range: -40 °C to 180 °C
- · Humidity range: 10 % to 98 % RH
- Integrated water-storage tank, 20 liters
- 4 zero-voltage relay contacts
- APT.line™ preheating chamber technology
- Programmable condensation protection for test material
- · Heated viewing window with LED interior lighting
- Humidity regulation with capacitative humidity sensor and vapor humidification
- BINDER Multi Management Software APT-COM™ Basic Edition
- Troubleshooting system with visual and audible alarms
- Intuitive touchscreen controller with time-segment and real-time programming
- Interner Datenlogger, Messwerte im offenen Format über USB auslesbar
- · Access port with silicone plug: 50 mm, left
- Class 2 independent adjustable temperature safety device (DIN 12880) with visual alarm



Model 115

- · 4 castors, two with brakes
- · Computer interface: Ethernet
- 230 V power socket on the right-side control panel
- · Adjustable ramp function
- Integrated chart recorder
- Real-time clock
- Door heating
- · Alarm notification in the event of insufficient water in fresh water tank
- 1 stainless steel rack
- Complete safety connection kit for water supply and drainage, up to 1
  m height
- · Inner chamber made of stainless steel
- · CFC-free refrigerant R-404A
- · Cooling with compressor cooling unit



## ORDERING INFORMATION

Interior volume [L]	Voltage	Option model	Version	ArtNo.
Model MKF 115				
115	400 V 3~ ph 50 Hz	Standard	MKF115-400V	9020-0207
	480 V 3~ ph 60 Hz	with voltage and frequency converter	MKF115-480V-C	9020-0357

## **TECHNICAL DATA**

escription	MKF115-400V <sup>1</sup>	MKF115-480V-C <sup>1</sup>
rticle Number	9020-0207	9020-0357
erformance Data Temperature		
emperature range [°C]	-40180	-40180
emperature variation depending on setpoint [± K]	0.11.3	0.11.3
emperature fluctuation depending on setpoint [± K]	0.10.6	0.10.6
verage heating-up rate according to IEC 60068-3-5 [K/min]	5.5	5.5
ooling down time from 180 °C to -40 °C [min]	95	95
verage cooling down time according to IEC 60068-3-5 [K/min]	4.5	4.5
ax. heat compensation at 25 °C [W]	2100	2100
erformance Data Climate		
emperature range [°C]	1095	1095
emperature fluctuation depending on setpoint [± K]	0.11.3	0.11.3
umidity range [% RH]	1098	1098
umidity fluctuation depending on setpoint	≤2,5 ± % RH	≤2,5 ± % RH
ew point temperature range [°C]	594	594
lectrical data		
ated Voltage [V]	400	480
ower frequency [Hz]	50	60
ominal power [kW]	4.8	4.8
nit fuse [A]	16	16
hase (Nominal voltage)	3~	3~
uter dimensions		
(idth net [mm]	980	980
eight net [mm]	1725	1725
epth net [mm]	865	865
/all clearance back [mm]	300	300
/all clearance sidewise [mm]	200	200
iewing window width [mm]	288	288
iewing window height [mm]	222	222
oors		
nit doors	1	1
ternal Dimensions		
idth [mm]	600	600
eight [mm]	480	480
epth [mm]	400	400
easures		
terior volume [L]	115	115
et weight of the unit (empty) [kg]	280	280
ermitted load [kg]	60	60

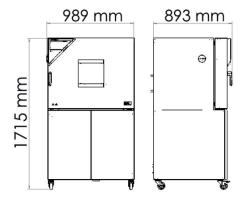
<sup>1</sup> All technical data is specified for unloaded units with standard equipment at an ambient temperature of +22 °C ±3 °C and a power supply voltage fluctuation of ±10 %. The temperature data is determined in accordance to BINDER factory standard following DIN 12880, observing the recommended wall clearances of 10 % of the height, width, and depth of the inner chamber. Technical data refers to 100 % fan speed. All indications are average values, typical for units produced in series. We reserve the right to change technical specifications at any time.



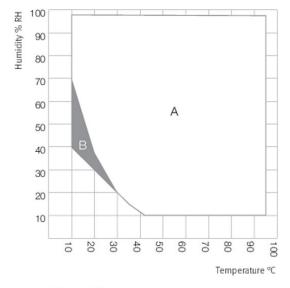
Description	MKF115-400V <sup>1</sup>	MKF115-480V-C <sup>1</sup>
Article Number	9020-0207	9020-0357
Environment-specific data		
Sound-pressure level [dB(A)]	62	67
Fixtures		
Number of shelves (std./max.)	1/4	1/4

<sup>1</sup> All technical data is specified for unloaded units with standard equipment at an ambient temperature of +22 °C ±3 °C and a power supply voltage fluctuation of ±10 %. The temperature data is determined in accordance to BINDER factory standard following DIN 12880, observing the recommended wall clearances of 10 % of the height, width, and depth of the inner chamber. Technical data refers to 100 % fan speed. All indications are average values, typical for units produced in series. We reserve the right to change technical specifications at any time.

## DIMENSIONS incl. fittings and connections [mm]

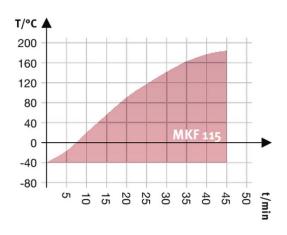


## **CHARTS**



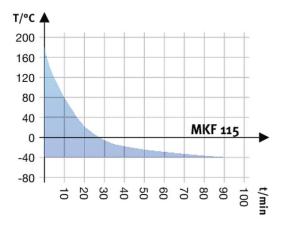
A: Standard Climate range B: Time-limited operation (max. 24 hours)



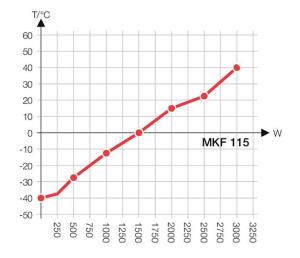


Heating up rate





Cooling down rate



Heat compensation chart

## **OPTIONS AND ACCESSORIES**

Designation	Description	*	ArtNo.
Access port	notch-type access port in door, 100 x 35 mm	_	8012-1853
	left		
	30 mm	01	8012-1323
	50 mm	01	8012-1329
	80 mm	01	8012-1335
	100 mm	01, 11	8012-1543
	125 mm	01, 11	8012-1352
	right		
Access port with silicone	30 mm	01	8012-1320
olug	50 mm	01	8012-1326
	80 mm	01	8012-1332
	100 mm	01, 11	8012-1540
	125 mm	01, 11	8012-1349
	top		
	80 mm	01	8012-1537
	100 mm	01, 11	8012-1531
	125 mm	01, 11	8012-1534
Analog output 4-20 mA	for temperature and humidity values (output not adjustable)	-	8012-1085
BINDER PURE AQUA SERVICE	system for preparation or complete desalination of tap water, containing single-use cartridge, hoses and measuring device	-	8012-0759
BINDER PURE AQUA SERVICE, accessories	Single-use, replacement cartridge for BINDER PURE AQUA System	-	6011-0165
Calibration certificate, expanded	for temperature and humidity; for extending the measurement in center of chamber to include another test value	-	8012-1194
	temperature measurement incl. certificate and 27 measuring points at specified temperature	_	8012-1609
Calibration certificate, emperature	temperature measurement incl. certificate, 15- 18 measuring points at specified temperature	_	8012-1589
omporature	temperature measurement incl. certificate, 9 measuring points at specified temperature	-	8012-1568
Calibration certificate,	Measurement in center of chamber at 25 °C / 60% RH or at specified test values	_	8012-1188
emperature and numidity	temperature (according to DIN12880) and humidity measurement incl. certificate, 27 temperature measuring points and 1 humidity measuring point, at 25 °C / 60 % RH or at specified values	-	8012-1615

<sup>\*</sup> Notes > See last page



Designation	Description	*	ArtNo.
	T 220: For continuous temperature logging from -90 °C to 220 °C. The kit includes 1 data logger, Pt 100 sensor with 2 m extension cable and 1 magnetic fixture for mounting to the BINDER unit	19	8012-0715
Data Logger Kit	TH 100/70: For continuous temperature and humidity logging from -40 °C to 100 °C / 0% to 100 °R H and additional logging of ambient conditions. Kit includes 1 data logger, 2 attachable combined humidity/temperature sensors, 2 m extension cable and 1 fixture for mounting to the BINDER unit	19	8012-1838
	TH 100: For continuous temperature and humidity logging from -50 °C to 100 °C; 0% to 100% RH. Kit includes 1 data logger, Pt 100 sensor with 2 m extension cable, and 1 magnetic fixture for mounting to the BINDER unit	19	8012-1837
Door lock	lockable door handle	-	8012-1862
Dry-air purge	controlled, incl. connection; suitable for the simulation of current automobile industry standards	-	8012-1863
Dry-air purge, connection	for the connection to an existing pressurized air network	-	8012-1802
pH-neutral detergent	concentrated, for gentle remove of residual contaminants; 1 kg	-	1002-0016
Pt 100 temperature sensor	additional flexible Pt 100, interior, for displaying the temperature on the unit display	-	8012-1094
Rack	stainless steel	-	6004-0008
Rack accessories	fasteners (1 set of 4) for additional security of racks	-	8012-0620
Rack, reinforced	stainless steel, with fasteners (1 set of 4)	-	8012-0709
	RS 422 cable set and RS 485 / RS 422 interface converter for connection to 10-way plug distributor		
RS 485 / RS 422 interface converter	115 V option model	-	8012-0599
interiace converter	230 V option model	-	8012-0589
RS 485 interface, 2-wire	Additional serial interface can be used parallel to Ethernet, for Multi Management Software APT-COM™	-	8012-1769
Shelf, perforated	Stainless steel	-	6004-0030
Temperature safety device class 2	with visual alarm (DIN 12880)	-	8012-1864
Water circuit	allows condensed water to be reused	-	8012-1512
Water cooling	for reduced heat loss to ambient air	_	8012-0843

<sup>\*</sup> Notes > See last page

# **SERVICES**

Designation	Description	*	ArtNo.
Installation services			
Installation	and set up of unit at operating location, connect to existing connections	13, 18	DL10-0300
Instruction	unit function instructions for operation and programming of the controller	18	DL10-0700
Preventive maintenance			
Preventive maintenance	Executive of equipment inspection according to maintenance plan	14, 18	DL20-0500
Calibration services			
Calibration temperature and humidity	including certificate, one measuring point in center of chamber at 25 $^{\circ}\text{C}$ / 60 $\%$ RH or at specified values	14, 16, 17, 18	DL30-0301
Temperature and humidity measurement according to DIN12880	including certificate (27 temperature measuring points and one humidity measuring point, at 25 $^{\circ}\text{C}$ / 60 $^{\circ}$ RH or at specified values)	14, 16, 17, 18	DL30-0427
Temperature measurement 18 temperature measuring points and 1 humidity measuring point	including certificate, 18 temperature measuring points and 1 humidity measuring point in center of chamber, at 25 °C / 60 % RH or at specified values	14, 16, 17, 18	DL30-0318
Temperature measurement 27 temperature measuring points and 1 humidity measuring point	including certificate, 27 temperature measuring points and 1 humidity measuring point in center of chamber, at 25 °C / 60 % RH or at specified values	14, 16, 17, 18	DL30-0327
Validation services			
Execution of IQ/OQ	in accordance with qualification folder	15, 18, 20	DL42-0300
Execution of IQ/OQ/PQ	in accordance with customer's requirement, price: on request	15, 18	DL44-0500
Qualification folder IQ/OQ	supporting documents for validation performed by customer, consisting of: IQ/OQ checklists, unit schematics, QM certificate in accordance with ISO 9001	15, 18, 20	8012-0865

<sup>\*</sup> Notes > See last page



Designation	Description	*	ArtNo.
Qualification folder IQ/OQ/PQ	supporting documents for validation performed by customer, in accordance with customer's requirement, extension of Qualification folder IQ/OQ by chapter PQ	15, 18	8012-0953
Warranty service			
Extension of the warranty from 2 to 3 years	beginning with the date of delivery, wearing parts are not included	-	DL01-3041
Extension of the warranty from 2 to 5 years	beginning with the date of delivery, wearing parts are not included	-	DL01-3042

<sup>\*</sup> Notes > See last page



#### **NOTES**

- Condensation may occur in the area around the access port. Access ports may be placed in custom locations for an additional charge. 01 02
- UL mark is not granted when this option is used.
- Heat resistant only to max. 200 °C. 03
- Only available on units rated for 230 V.
- Heating-up time may increase as a result of the lower heat conductivity.
- The additional heat input may affect the temperature behavior.
- Not in conjunction with the optional access port, door with window and interior lighting. 09
- Not available on 23-liter units.
- Not available on 23- or 53-liter units.
- 10 11 12 Only available on units rated for 230 V or 400 V.
- Installation and connections take place at unit location; transport within the company only upon consultation.
- We recommend a BINDER service contract to cover unit inspections, calibrations and validations.
- OQ according to Yellow Paper = completed factory validation documentation of all OQ checklists.
- Sensor calibration is performed in an accredited calibration laboratory.
- 17
- Calibration is performed in an accordance cannot always a consistency.

  Calibration is performed according to the BINDER factory standard.

  Quoted prices do not include travel costs. Please refer to the chapter on BINDER Service for travel costs for your region. Quoted prices for services performed in Switzerland do not include a country-specific added fee (available on request).
- For additional accessories, refer to the Process documentation chapter.
- When ordering IQ/OQ qualification folders and associated IQ/OQ execution on one order, we offer a 15 % discount for the item of the IQ/OQ folder.

When ordering IQ/OQ/PQ qualification folders and associated IQ/OQ/PQ execution on one order, we offer a 15 % discount for the item of the IQ/OQ/PQ folder.